
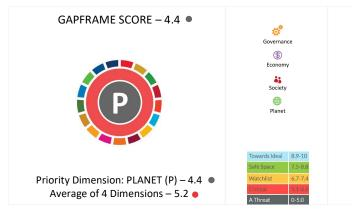


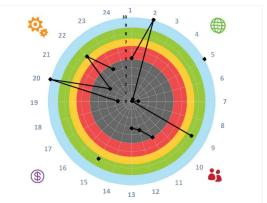
GLOBAL RANKING 110 (out of 155)



COUNTRY PERFORMANCE

PERFORMANCE BY ISSUE - 4 DIMENSIONS





⊕ PLANET		4.4
ISSUE	Value	Rating
1. Biodiversity	5.1	•
2. Carbon Quotient	10	•
3. Oceans	0.3	•
4. Land & Forests	-	
5. Clean Air	10	•
6. Water	-	
7. Clean Energy	0.8	•
8. Waste Treatment	0.0	•

5. Clean Air	10	•
6. Water	-	
7. Clean Energy	0.8	•
8. Waste Treatment	0.0	•
(\$) ECONOMY		N/A
ISSUE	Value	Rating
ISSUE 15. Employment	Value 7.9	Rating
		Rating
15. Employment		Rating
15. Employment 16. Resources Use		Rating

1.7

SOCIETY		5.0
ISSUE	Value	Rating
9. Health	8.2	•
10. Equal Opportunity	-	
11. Education	5.0	•
12. Living Conditions	3.5	•
13. Social Integration	3.2	•
14. Quality of Life	-	

GOVERNANCE		6.2
ISSUE	Value	Rating
20. Public Finance	10	•
21. Structural Resilience	3.0	•
22. Peace & Cooperation	7.5	•
23. Business Integrity	4.4	•
24. Transparency	-	

19. Innovation

PERFORMANCE BY PROXY INDICATOR - 24 ISSUES

The GAPFRAME translates the Sustainable Development Goals into relevant issues for all nations, adding and amending aspects where needed. The indicators were selected to compare a current performance versus an ideal state in the interest to define the gap to a safe space for all. They represent current best available proxies to illustrate the situation of all 24 issues. Resolving the proxy indicators is not necessarily identical with solving the issues.

PLANET

	Value	Rating
Biodiversity		
Extinction rate of animals	-	
Protected terrestrial habitat areas	5.1	•
Carbon Quotient		
Carbon quotient	10	
Oceans		
Fish Stock	0.3	•
Phosphate consumption / cultivated land	-	
Land & forest		
Soil quality	0.0	•
Organic farming	-	
Land degradation (desertification)	-	
Clean Air		
Exposure to air pollution	10	
Water		
Renewable water resources	-	
Water quality	-	
Clean Energy		
Renewable energy	-	
Domestic use of solid fuels	0.8	•
Waste treatment		
Recovered & recycled municipal waste	-	
Treatment of waste water	0.0	•

S ECONOMY

	\/- l	D-ti
	Value	Rating
Employment		
Job security	-	
Youth unemployment	7.7	•
Unemployment rate	-	
Slave labour	8.1	•
Resources Use		
Energy intensity	-	
Natural resources depletion	-	
Sustainable Consumption		
Carbon consumption / inhabitant	-	
Energy Savings	-	
Sustainable Production		
Irrigated agricultural land	-	
Companies with a sustainability report	-	
Soundness of banks	5.5	•
Innovation		
Ease of access to loans	2.5	•
Availability of latest technologies	2.4	•
Internet users	0.0	•

GAPFRAME LINK TO SDGs 2030





SOCIETY

	Value	Rating
Health		
Child survival	5.3	•
Sufficient food	-	
Obesity rate	9.3	•
Alcohol abuse	10	•
Equal Opportunity		
Gender wage gap	-	
Female representation in parliament	-	
Women presence in boards	-	
Income distribution (GINI)	-	
Education		
Primary education, enrolment rate, net%	7.6	•
Quality of educational system	0.4	•
Youth in educational training	-	
Adult literacy rate	4.9	•
Living Conditions		
Access to electricity	3.8	•
Access to an improved drinking water	1.7	•
Safe sanitation	-	
Safety on the road	5.1	•
Social integration		
Tolerance for homosexuals	-	
Minority discrimination	3.2	•
Quality of life		
Life satisfaction	-	
Quality of support network	-	
Work-Life Balance	-	
Poverty among population	4.4	•

GOVERNANCE

	Value	Rating
Public Finance		
Government debt	-	
Budget balance	10	
Structural Resilience		
Quality of overall infrastructure	3.1	•
Tolerance for immigrants	-	
Public sector corruption	2.8	•
Peace & Cooperation		
Share of voice - freedom of assembly	10	
Freedom of movement	10	
Strength of legal rights	0.0	•
Terrorism	10	
Business Integrity		
Ethical behaviour of firms	4.1	•
Effectiveness of anti-monopoly policy	3.7	•
Healthy business support	5.4	•
Transparency		
Good governance	-	
Policy knowledge	-	
Legal certainty	-	
Freedom of expression	7.1	•
Judicial independence	3.9	•

COMPARISON WITH OTHER METRICS

Index	Score	Global Rank
GAPFRAME Index	4.4 / 10	110 / 155
SDG Index 2017	61.5 / 100	106 / 157
Human Development Index 2015	0.61 / 1	133 / 188
Social Progress Index 2017	-/100	-/128
Happiness Index 2017	-/10	- /155